

X305ST

Engaging 3D projection in the smallest of spaces



Native XGA, 60" image from just 77cm away



Shadow-free images on interactive whiteboards



Bright images, vivid colours - 3000 ANSI Lumens



Long lamp life - up to 10,000 hours²













3D projection in the smallest of rooms with the X305ST

The XGA short throw, Full 3D X305ST at 3000 ANSI Lumens is designed to display bright, rich, colourful, crystal-clear images for both the education and business environments.

Captivate your audience, increase their learning potential and help improve results with lessons in crystal clear 2D or incredible 3D.

Perfect for installations with interactive whiteboards ensures teaching and business environments have the right tools for engaging and presenting to their audience without shadows and screen glare.

Incredible lamp life of up to 10,000 hours combined with Eco+ technology provides energy and money saving features.

THE CLASSROOM

Engage and inspire your students with 3D lessons in Biology, Maths, Geography and many more.

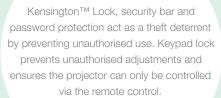
FULL 3D FOR

ENERGY EFFICIENT = ENVIRONMENTALLY FRIENDLY = SAVE MONEY

Running costs are reduced thanks to reduced power consumption and standby mode <0.5W. When the projector is no longer required it will automatically turn off, saving energy and prolonging the life of the lamp.



SECURE





PERFECT FOR **TEACHING**

Maximise space in the classroom for teachers and students. The teacher can stand close to the interactive whiteboard without having the intense light from the projector shining directly into their eyes.

BRILLIANT COLOURS THAT LAST

Project stunning, vibrant and accurate colour images that won't decay overtime thanks to BrilliantColor™ and DLP® technology.



SAVES MONEY

DLP® ensures lower total cost of ownership, crystal-clear graphics and improved reliability compared to other technologies. Up to 10,000 hours lamp life Fewer lamp replacements = lower running costs.



GREEN SOLUTIONS

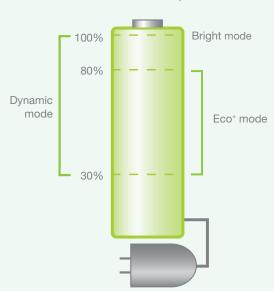
ECO+ TECHNOLOGY FROM OPTOMA INCREASES OUR COMMITMENT TO REDUCING THE IMPACT WE ALL MAKE ON THE ENVIRONMENT

ECO+ MODE

Saving energy, saves money! Eco+ technology reduces the power

consumption to as little as 30%. This intelligent feature also has a positive effect on the lamp life, increasing it up to 70% while lowering the total cost of ownership and reducing maintenance.

Power Consumption



Dynamically adjusts the brightness and power consumption



Bright scene ~100% Power consumption



Dark scene ~ 30% Power consumption

AUTO POWER OFF

There may be instances when the projector is left running when not in use. To help save energy if the projector is left running and no source is detected, the "Auto Power Off" feature automatically turns off the projector after a set period of time.

ECO AV MUTE

Stay in control of your presentation with the Eco AV mute feature. Direct your audience's attention away from the screen by blanking the image when no longer needed. This also instantly reduces the power consumption to 30%, further prolonging the life of your lamp.



Eco AV mute off 100% Power consumption



Eco AV mute on 30% Power consumption

COST SAVING - LONG LAMP LIFE

Reduce the number of lamp changes with lamp life of up to 10,000 hours² using the Education Cycle.



ENVIRONMENTALLY FRIENDLY

Enabling the <0.5W standby mode ensures the minimum energy consumption when the projector is not switched on.

SHORT THROW LENS

The X305ST can project an impressive 60" diagonal image from just 77cm from the screen. Standalone or wall mounted, the X305ST eliminates shadows on the screen and allows you to present with ease.




BRIGHT, DETAILED & COLOURFUL PROJECTION

Grab your audience's attention with bright, vivid projected images thanks to the BrilliantColor $^{\rm TM}$ technology incorporated within the X305ST.

Preset display modes allow you to achieve a perfect image on a variety of surfaces including screens and interactive whiteboards

COLOUR GUARANTEE

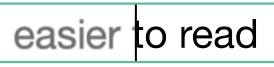
We are so confident that the image colour quality of our projectors will remain as good as the day you bought it that Optoma will guarantee it for five years.



CLEAR, FOCUSED IMAGES

Lessons in the classroom and presentations in the boardroom demand sharp, flawless images. DarkChip3™ technology from Texas Instruments produces a stunning 18,000:1 contrast ratio for pin sharp graphics and Crystal-clear text. Crisper whites & ultra -rich blacks make images come alive and text easier to read.

To retain image clarity, Optoma projectors are designed with DLP® technology preventing degradation over time to give consistent pixel performance.



Low contrast

DarkChip3





INSPIRE YOUR STUDENTS

Teaching in 3D is the latest innovation in education technology, opening up new avenues of learning for both educators and students alike. Engage and inspire your students with lessons taught in 3D – explore the world, travel through space, see inside the body and bring new ideas to life. Optoma 3D projectors take teaching to a whole new level of immersion and enjoyment... at no extra cost!

HOW DOES 3D WORK?

Using the inherent speed of DLP® technology, Optoma 3D Ready projectors can output video and images at an astonishing rate of 120Hz, allowing you to show full screen, full colour, stereoscopic 3D.

The 3D effect is generated by splitting this signal into two standard video streams, one for each eye. Using DLP® Link™ technology, the 3D glasses synchronise with the image on screen to filter each stream to the correct eye. Your brain then combines the two streams to make them jump into life.

The X305ST supports multiple 3D formats from varies devices such as PC, Blu-ray $3D^{TM}$, Sony® PS3, Microsoft® Xbox 360 or 3D TV broadcast system.

DC	232	00	NIT		\cap	
ทอ	232	\cup	ו אוי	n	U	L

The extensive RS232 command set makes it simple and easy to control the X305ST with any RS232 control system.

AMX COMPATIBILITY

Dynamic Discovery Protocol is incorporated into the X305ST. This feature allows for easy installation with AMX control systems.



EXTRA FEATURES

Direct power on - start up time is significantly reduced as standby mode is bypassed when the power cable is inserted into an active power outlet. This eliminates the need to use the 'Power' button on the remote control or the projector keypad.

Auto power off - if after a pre-determined time the projector does not receive a signal, it will turn itself off automatically, conserving power and extending the life of the lamp.


Keypad lock - once enabled, prevents unauthorised adjustments ensuring the projector can only be controlled via the remote control.

3D Format	X305ST	
Side -by-Side	Yes	
Top-and-Bottom	Yes	
Frame Packing	Yes	
Frame Sequential	Yes	

WHAT YOU NEED

- 1. Optoma X305ST
- 2. Optoma ZD301 3D Glasses
- 3. PC and 3D educational software

For more information please visit **www.optoma.eu/3deducation**



X305ST SPECIFICATIONS

X305ST SPECIFICAT	IONS
Native Resolution	XGA 1024 x 768
Display Technology	XGA 1024 x 768 Single 0.55" XGA DC3 DMD chip DLP® Technology by
	Texas Instruments
Brightness - BRIGHT mode ¹	3000 ANSI Lumens
Contrast	18,000:1
Noise Level	29dB (min)
Lamp Life ²	6000/5000/4500 hours (Eco+/Dynamic/BRIGHT mode)
Education Cycle ²	10,000 hours
Projections Lens	F Number 2.8
	Focus Length 7.017mm
	Focus / Zoom Type Manual Focus / 2.0x Digital Zoom Throw Ratio 0.626:1 (Projection Distance: Image Width)
Projection Distance	0.5 - 2.5m
Image Size	1.00 – 5.00m (39.34" – 196.71") Diagonal 4:3
Offset	115% ±5%
Weight / Dimensions (W x D x H) Remote Control	2.55 kg / 288 x 220 x 86mm Full function remote with mouse control and direct source
	selecting
INPUTS	HDMI (HDCP) - audio supported
	2 x 15 Pin D-Sub VGA Optional wireless via adaptor Component via adaptor
	S-Video 4 Pin Mini Din
	Composite RCA
	AUGIO III - 3.311111 IVIIIII JACK
CONTROL	Audio In - 3.5mm Mini Jack USB Type B (remote mouse) RS232 - 9 Pin Mini DIN
OUTPUT	15 Pin D-Sub VGA
0011-01	Audio Out - 3.5mm Mini Jack
Audio	2W Speaker
Aspect Ratio	4:3 Native, 16:10/16:9 Compatible
Keystone Correction	$\pm 40^{\circ}$ Vertical
On Screen Display	19 Languages: English German French Italian Spanish
on contain property	Portuguese, Polish, Dutch, Russian, Finnish, Swedish, Greek, Norwegian/Danish, Hungarian, Czech, Turkish, Romanian, Farsi & Arabic
Compatible Resolutions	UXGA, SXGA, WXGA, HD, XGA, SVGA, VGA, Mac
Video Compatibility	PAL SECAM 576i/p, NTSC 480i/p, HD 720p/1080i/1080p
Uniformity	85%
Displayable Colours	1.07 Billion
Horizontal Scan Rate	15.3 - 91.1kHz
Vertical Scan Rate	24 - 85Hz (120Hz for 3D) 100 - 240V, 50 - 60Hz
Power Supply	100 - 240V, 50 - 60Hz
Power Consumption	235W BRIGHT mode < 0.5W Standby mode
	205W Eco+ mode < 0.5W Standby mode
Operating Conditions	Operating: 5 - 40°C, 85% Humidity (Max),
	3000m Altitude (Max)
Security	Security Bar, Kensington Lock Port, Password Protection
Standard Accessories	Lens Cover, AC Power Cord, VGA Cable, Full Function Remote, Batteries x 2, Quick Start Guide, CD User Manual,
	Werrenty Cord WEEE Cord
RoHS	Warranty Card, WEEE Card Compliant
Lamp Warranty	6 months or 1000 hours - whichever comes sooner
Warranty	Warranty may vary by country. Please see
waitanty	www.optomaeurope.com or ask your local supplier for details
Colour Guarantee ³	5 Years
3D Support	The 3D features of Optoma projectors can only be used
од одруги	with compatible 3D content. Typical applications include use with 3D educational or 3D design and modelling systems. 3D TV broadcast systems, (SKY in the UK), Blu-ray 3D™ and 3D games from the Sony® PS3 or Microsoft® Xbox 360 are now supported as part of the
3D Viewing	HDMI v1.4a specification. Requires the Optoma DLP-Link shutterglasses
	- available separately.
3D Compatibility	Side-by-Side:1080i50 / 60, 720p50 / 60
	Frame-pack: 1080p24, 720p50 / 60
	Over-Under: 1080p24, 720p50 / 60

C	Optoma Accessories
Projector Wall Mount - Part nun	nber: OWM855W
1 - x x	Wall mount for the X305ST Telescopic mount with height adjustment plate for versatile installation. Maximum projector image of 100" diagonal with the X305ST.
Lamp - Part number: SP.8TM01	GC01
	Optoma genuine lamp modules are designed and tested to work specifically with your Optoma projector to ensure quality, good performance and longevity.
WPS3-Adapter	
	Adapter lets you connect and display presentation & video material wirelessly. (Powered through VGA input)
ZD301 - 3D Glasses	
~	Optoma ZD301 glasses allow compatible content to be viewed in stunning stereoscopic 3D.

EASY TO USE REMOTE CONTROL

X305ST Remote Control

- 1 Power
- 2 Mouse select
- 3 Source
- 4 Re-sync
- 5 Left mouse click
- 6 Right mouse click
- 7 Mouse control
- 8 Display mode
- 9 Page up/down control
- 10 Vertical keystone correction
- 11 Volume control
- 12 Brightness
- 13 Menu
- 14 Direct input source select
- 15 Eco AV mute
- 16 Eco+
- 17 3D control

X305ST Connections

- 18 USB (Remote Mouse)
- **19** HDMI
- 20 Video
- 21 S-Video
- 22 VGA Out
- 23 VGA 1
- 24 RS232
- 25 Audio In
- **26** VGA 2
- 27 Kensington™ Lock
- 28 Audio Out





X305ST Projection Distance 0.5 - 2.5m (4:3 Aspect Ratio)						
Projection Distance (m)	Horizontal Image Size (m)	Vertical Image Size (m)	Diagonal Image Size (m)	Diagonal Image Size (inch)	Image Offset (m)	
0.50	0.80	0.60	1.00	39.34	0.09	
0.60	0.96	0.72	1.20	47.21	0.11	
0.70	1.12	0.84	1.40	55.08	0.13	
0.80	1.27	0.95	1.59	62.55	0.14	
0.90	1.44	1.08	1.80	70.82	0.16	
1.00	1.60	1.20	2.00	78.69	0.18	
1.10	1.76	1.32	2.20	86.55	0.20	
1.20	1.92	1.44	2.40	94.42	0.22	
1.30	2.08	1.56	2.60	102.29	0.23	
1.40	2.24	1.68	2.80	110.16	0.25	
1.50	2.40	1.80	3.00	118.03	0.27	
2.00	3.19	2.40	4.00	157.37	0.36	
2.50	3.99	3.00	5.00	196.71	0.45	

For guide purposes only

X305ST is capable of 16:9 aspect ratio projection. When projecting a 16:9 image the image sizes, screen height and offset information will differ from the above.





www.optoma-center.at

¹Brightness and lamp lifetime will vary depending on selected projector mode, environmental conditions and usage. As is common with all lamp based projectors, brightness will decrease over the lamp lifetime. ²Typical lamp life achieved through testing. Will vary according to operational use and environmental conditions. The 10,000hrs is based on the Education Cycle. The Education Cycle is based on a daily usage pattern. Guidelines are provided upon request. ³Optoma guarantees that in normal use, Optoma DLP® colour quality will be indistinguishable from when new. Exclusions: (a) Guarantee is voided if the projector is subject to damage through misuse. (b) Guarantee may be void in industrial or commercial entertainment environments where dust or smoke is excessive (c) Guarantee will not apply if lamp brightness is below 50% due to wear or if the projector is not working due to other faults. (d) Over time worn lamps within all projector types will show a slight colour variance. Copyright © 2013, Optoma Europe Ltd. All other product names and company names used herein are for identification purposes only and may be trademarks or registered trademarks or the projector words. Errors and omissions excepted, all specifications are subject to change without notice. DLP®, BrilliantColor™ and the DLP logo are registered trademarks of Texas Instruments. All images of products are for representation purposes only. Whilst every care is taken to provide accurate images of our products, actual products may differ slightly. Some product images may have been digitally altered by us to add an Optoma logo to the front panel. Optoma reserves the right to amend or alter actual product or product images may be simulated.

TEXAS INSTRUMENTS