pecifications				
Model	TH-80BF1	TH-65BF1	TH-50BF1	
Display panel	1			
Screen size (diagonal)	80-inch (2032 mm)	65-inch (1638 mm)	50-inch (1257 mm)	
Panel type	LCD VA panel/E-LED			
Aspect ratio	16:9			
Effective display area (W x H)	1771 x 996 mm (69.7" x 39.2")	1428 x 803 mm (56.2" x 31.6")	1095 x 616 mm (43.1" x 24.2")	
Number of pixels (H x V)	1920 x 1080			
Brightness	350 cd/m ²			
Contrast ratio	5000:1	4000:1	5000:1	
Dynamic contrast	50000:1	<u>'</u>	· ·	
Response time	4 ms (G to G)	6.5 ms (G to G)	6.5 ms (G to G)	
Viewing angle (Horizontal/vertical)	176 °/176 ° (CR ≧10)	178 °/178 ° (CR ≥ 10)	176 °/176 ° (CR ≥ 10)	
Touch panel	1 (
Detection method	Infrared blocking detection method			
Fouch operation	Up to 12-point multi-touch			
Connection terminal	Op to 12 point mata todon			
/ideo In	BNC x 1			
Audio In (L/R)		DCD IN)		
HDMI In	Stereo mini jack (M3) x 1 (Shared with COMPONENT/I	NUB IIV)		
	HDMI TYPE A connector x 2			
Component video/RGB In	BNC x 1 set			
Audio In (L/R)	Stereo mini jack (M3) x 1 (Shared with VIDEO IN)			
OVI-D In	DVI-D 24-pin x 1			
Audio In (L/R)	Stereo mini jack (M3) x 1 (Shared with PC IN)			
PC In	Mini D-sub 15-pin (female) x 1, Plug & Play (VESA DD	C 2B)		
Audio In (L/R)	Stereo mini jack (M3) x 1 (Shared with DVI-D IN)			
Monitor Out (PC Out)	Mini D-sub 15-pin x 1			
JSB memory	USB TYPE A connector x 1 (For Memory Viewer)			
PC connection	USB TYPE B connector x 1 (For Touch Panel)			
External speaker	8 Q, 20 W [10 W + 10 W] (10 % THD)			
Serial .	D-sub 9-pin (male) x 1 for external control (RS-232C compliant)			
DIGITAL LINK/LAN	RJ45 x 1 for network and DIGITAL LINK connection, compatible with PJLink™, 100BASE-TX			
Function slot	SLOT2.0 x 1 (Vacant)	,		
Audio	JESTETS AT (Vacciny			
Built-in speaker	20 W [10 W + 10 W]			
Electrical	20 W [10 W + 10 W]			
	110-127 V AC, 50/60 Hz, 220-240 V AC, 50/60 Hz			
Power requirements			440 W	
Power consumption	350 W	215 W	140 W	
Power off condition	Approx. 0.3 W			
Standby condition	Approx. 0.5 W			
Mechanical				
Dimensions (W x H x D)	1868 x 1093 x 104 mm (73.6" x 43.1" x 4.1")	1517 x 892 x 108 mm (59.8" x 35.2" x 4.3")	1185 x 705 x 104 mm (46.7" x 27.8" x 4.1")	
Bezel width	Approx. 43 mm (1.7")	Approx. 39 mm (1.53")		
Veight	81 kg (178.6 lbs)	58 kg (127.9 lbs)	34 kg (75.0 lbs)	
Protective glass	Thickness: Approx. 3.3 mm (0.13") / Anti-glare	Thickness: Approx. 2.9 mm (0.11") / Anti-glare	Thickness: Approx. 2.9 mm (0.11') / Anti-glare	
Cabinet material/color	Aluminum/Black			
Pitch for wall-hanging	VESA compliant 400 x 400 mm (15.8" x 15.8")	684 x 300 mm (27.0" x 11.9")	400 x 300 mm (15.8" x 11.9")	
nstallation orientation	Landscape/Portrait (When installing the display on port	rait setting, be sure to install with the power indicator at the tops	ide of the display.)	
nstallation angle	0-20 degrees forward with landscape setting	Vertical setting only	0-20 degrees forward with landscape setting	
Environment	1	3. 3		
Operating environment	Temperature: 0 °C to 40 °C (32 °E to 104 °E) [for up to	1/100 m altitude] / 0 °C to 35 °C (32 °E to 95 °E) [for hetween 1/1]	00 m and 2800 m altitudal Humidity: 20 % to 80 % (Non-condense	
Storage environment	Temperature: 0 °C to 40 °C (32 °F to 104 °F) [for up to 1400 m altitude] / 0 °C to 35 °C (32 °F to 95 °F) [for between 1400 m and 2800 m altitude], Humidity: 20 % to 80 % [Non-condensat Temperature: -20 °C to 60 °C (-4 °F to 140 °F) Humidity: 20 % to 80 % (Non-condensation)			
Continuous operation	18 hours	midity. 20 /0 to 00 /0 (Non condendation)		
·	10 110015			
Built-in wireless LAN function	0.4.011			
Standard	2.4 GHz: IEEE802.11b/g/n, 5.0 GHz: IEEE802.11a/n			
Infrastructure mode	WPA2-PSK (TKIP/AES), WPA-PSK (TKIP/AES), WEP (64-bit/128-bit), WPA-EAP/WPA2-EAP (PEAP [MS-CHAPv2/GTC]/EAP-FAST [MS-CHAPv2/GTC]/EAP-TTLS [MD5/MS-CHAPv2], 128-bit/64-bit)			
	(PEAP [MS-CHAPV2/GTC]/EAP-FAST [MS-CHAPV2/G	TUJ/EAP-TTLS [MD5/MS-CHAPV2], 128-DIT/64-DIT)		
Included accessories	AC cord, remote control transmitter, hatteries for the re-	mote control transmitter (AA size v 2) software CD-ROM (White	eboard Software/Wireless Manager Software/Operating Instruction	

Optional Accessories

Modile Stand	wall-Hanging Brac
For 80-inch	For 80-inch
TY-ST80LF70	TY-WK70PV50*1
For 65-inch	For 65-inch
TY-ST65PB2	TY-WK65PR20
For 50-inch TY-ST50PB2	For 50-inch TY-WK42PV20 TY-WK42PR20

Optional Function Board

TY-FB11DD

HD-SDI Terminal

TY-FB10HD

For 50-inch TY-ST42P50*1

TY-FB11DHD

Dual Link HD-SDI Terminal Board with Audio

For 80-inch/65-inch TY-ST65P20*1

Ceiling Bracket For 50-inch TY-CE42PS20

DIGITAL LINK Switcher Easy Wireless Stick ET-YFB200G*2 ET-UW100*3 Digital Interface Box

ET-YFB100G Early Warning Software ET-SWA100 Series*4

PASS Website - panasonic.net/prodisplays/pass

get what you need.

*1 Production discontinued (stock is limited).

*2 Long Reach Mode on ET-YFB200G is not supported.

*3 This product can be purchased in the U.S., Canada, Japan, Australia, and New Zealand.

*4 Part number suffix may differ depending on the license type.

For more information about Panasonic professional displays, please visit: Global Website – panasonic.net/prodisplays
YouTube – www.youtube.com/PanasonicProDisplay

Panasonic

Weights and dimensions shown are approximate. Specifications and appearance are subject to change without notice. Product availability differs depending on region and country. This product may be subject to export control regulations. Windows Vista and PowerPoint are trademarks of Microsoft Corporation in the United States and other countries. Android is a registered trademark of rademark of rademark of Expandemark of PAQPe Inc., registered in the U.S. and other countries. The P.Llink trademark is an application trademark in Japan, the United States, and other countries and regions or registered trademarks. HDML, the HDML logo, and High-Definition Multimedal Interface are trademarks or registered trademarks of HDML Licansing LLC in the United States and other countries. Crestron Connected is a trademark of Crestron Electronics, Inc. Wi-FT² and Miracast are trademarks or registered trademarks of Wi-FA Alliance. HDBaseT⁻¹ is a trademark of the HDBaseT Alliance. All other trademarks are the property of their respective trademark owners. Images on screen are simulated. Use of this product shall be in compliance with all relevant and applicable copyright protection laws. Data or work entered by the user in the Products set returned inputs (including but not limited to notion pictures and photography) shall be detereation of the user (excluding quoting) or shall be authorized for use by the author(s) of the data or work. Panasonic has no right or authority to grant the Product set any license, rights, and titles to use, modify, only, or distribute, etc., any data or work created by the user for used with express permission of the data or work's author(s). 36 USC 220506 © 2016 Panasonic Corporation. All rights reserved.



www.panasonic-center.at

All information included here is valid as of March 2016.

CT16-G01PF-BF1 Printed in Japan.

Panasonic BUSINESS

BF1 Series

Touch Screen LCD Display

80-inch TH-**80BF1** 65-inch TH-**65BF1** 50-inch TH-50BF1

Your Window on the Future Interactive Display for Business and Education













Connect. Create. Share. A Turnkey Display That Brings Out the Best in People.

Good communication is key in the office or classroom. The Panasonic BF1 Series puts the tools you need to achieve it at your fingertips. Start presenting instantly on the whiteboard, import and modify media wirelessly, brainstorm ideas with teams in remote locations, and email progress direct from the display. Do it all from an intuitive touchscreen with fewer cables and no need for a remote. The BF1 Series doesn't just save time and money: it's a complete end-to-end solution engineered for success at the highest level.



Touch Screen LCD Display 80-inch / 65-inch / 50-inch BF1 Series



















PRACTICAL APPLICATIONS



For Presentations

Switch on. Start work. Make notes, draw, add graphics, display documents, video, and more. Save as image files and email. Couldn't be simpler!



In the Classroom

Precise 12-point multi-touch control and user-friendly menu bar make it easier for students to understand any subject using the display's powerful features.



Video Conferences

The BF1 Series not only lets your teams videoconference*, it allows them to work on documents together in split-screen mode at the same time.



For Process Management

The BF1 Series has useful application in industry. Staff can manage production processes, scheduling, and share spreadsheet data on-screen.



For Meetings

Media such as websites, documents, and PC desktops can be mirrored wirelessly* from compatible devices on the big screen.



For Public Information

Connected to appropriate PC software, the BF1 Series excels as an interactive touch-screen display for museums, exhibitions, and more.

USABILITY



On-screen Menu Bar Keeps You In Control

Don't lose the crowd-or your cool-in endless menus while you search for content or functions. With the BF1 Series, everything is to hand in a discreet menu bar at the bottom of the screen that offers instant access to source inputs, whiteboard tools, and other controls you use most frequently. Even when the pressure's on, you'll look like a pro.



Colors Everyone Can See

Color Universal Design (CUD) ensures that colors are reproduced clearly and accurately for the many millions of people living with color-vision defects. The CUD setting is ON/OFF-selectable (default setting is OFF) according to user preference, and the display's power LED indicator color is also CUD-compliant.

What is Color Universal Design (CUD)?

Due to genetics or other vision disorders, some people can perceive colors distinguishing between certain color combinations, CUD information is accurately CUD expressed for the comfort

Note: CUD logo denotes product certification by Color Universal Design Organization in Japan.

User-Friendly Menu Bar

Frequently used functions such as input selection, pen tool, enlargement tool, and volume control can be found in the menu bar. Access detailed information or hide it for uninterrupted full-screen display





Connect a Variety of Devices and Switch Sources Quickly

Up to four of your most frequently used inputs can be named and assigned to the menu bar for quick and easy switching. Smooth operation without a remote controller allows you to focus on making a creative presentation.











Quick-Start Whiteboard

Start working on the built-in whiteboard right away-just switch on the display. Intuitive operation makes life easy for kids and less tech-savvy presenters.





Makes Notes Fast

Use the tool palette to write text and draw freehand on your document. Save it to memory or email it direct from the display. Included stylus pens and eraser let you write large amounts of text just like a regular whiteboard.



Play USB Content Instantly

Playing Full HD video, still images, and digital documents from USB storage devices couldn't be easier. Just insert a thumb drive into the USB port and start presenting without needing to connect a PC. The Memory Viewer app enables image* (JPEG, BMP) and video* (WMV, AVI, MOV, MP4, MPG) selection from handy thumbnail previews.



* In some cases, files may not be viewable even if they are encoded in a supported format.

Write and Draw on Video and Still Images

You can write and draw on almost any media you like, including video and still images from external devices. These dynamic multi-media capabilities make it easy for teams to share information, contribute ideas, and solve problems.

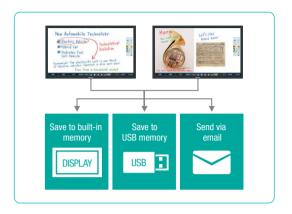
Note: Drawing on media transmitted via Intel® Pro WiDi, WiDi, and Miracast is not supported.



Easy to Save and Share

Produce up to 100 pages*1 of work on the whiteboard and save them to the built-in memory*2 or USB thumb drive as JPEG image files. You can also copy data stored on internal memory to a USB drive, or send your pages as image files directly from the screen via email*3. Keeping everyone in the loop is simple.

*1 With built-in memory setting to ON. When individual file data size is large, the number of pages that can be saved may decrease. *2 Built-in memory ON/OFF is included. When OFF is selected, only one whiteboard page can be created. *3 Can be sent as JPFG format only.




Whiteboard Software for PC Extends Your Capabilities

Whiteboard Software for PC offers deeper functionality for power users. As well as adding extra presentation tools and a PowerPoint® Link mode for easy import and modification of PowerPoint® files, the application's 12-point touch*1 interface lets a group of people write and draw simultaneously

Whiteboard Software Highlights

- Color Universal Design for clearly distinguishable color reproduction*2
- Three operation modes*2 (Whiteboard Function, PowerPoint® Link Mode. and Desktop Operation)
- More presentation tools*2 (Loupe, Spotlight, Shade, Fade-out Marker)
- Screen video recorder function*2
- Image capture
- Up to 12-point multi-touch function*1 • Image import (JPEG, PNG, BMP)
- Start-up from external memory*2

Whiteboard Software Version 5.2 for Windows Supported by Windows® 7, Windows® 8.1, and Windows® 10 Whiteboard Software Version 1.2 for Mac Supported by Mac OS X v10.11.2





For the latest software, please visit our global website: http://panasonic.net/prodisplays/

Intuitive Operation with Precision 12-point Touch-Sensor*1

Twelve-point multi-touch functionality makes it simple to resize and move graphics around on your documents. Multiple people can also write simultaneously for smooth



No Need to Install a PC*2

Whiteboard Software can run from an external USB memory device or SD software, no cables, and less wasted time.



Image and Video Capture*2

Any displayed image can be screen-capped and saved to memory. The process of writing and drawing can also be recorded as video. You can preserve the presentation as it happens and email it later to absent colleagues, clients, or



Modify and Update Meeting Documents*2

Make notes on PowerPoint® documents displayed on screen using your stylus pen and resave them in PowerPoint® format-this makes it easy to keep the whole team up to date, even those not present at the meeting.



JPEG, PNG, and BMP files can be imported into the display. You can write and draw onto the image files directly.

^{*1} Up to 12-point for Windows®, up to 4-point for Mac. *2 For Windows® only.

NETWORK

Universal Wireless Support



Panasonic Wireless Solution

Intel® Pro WiDi supports secure high-bandwidth wireless transmission from compatible Windows® PCs. Panasonic apps for Windows®, Mac, iOS, and Android™ add a raft of extra easy-to-use functions including Multi-Live Mode in split-screen.



Intel® Pro WiDi*



- . Mirror video, documents, and websites from compatible Windows® PCs
- Fast and stable wireless transmission
- . Managed Meeting Modes for secure or open presentations

Intel® Pro WiDi Includes Managed Meeting Modes

Managed Meeting modes allow only one presenter's device to share content, a presenter to curate content transmission from selectable devices, or free and open sharing from any participant's devices

EXCLUSIVE

Connect only one device to prevent







MODERATED

Chairperson controls display permissions from up to 10 participants



Compatible with Miracast™

from Miracast™-compatible devices

Enhanced Security and Quality

Prevents Mistakes

PIN entry prevents accidental projection for privacy and safety



Smooth Video

Stutter-free media display, faster response times, and fewer dropouts



Selectable Channels

Selectable 2.4 GHz and 5 GHz* channels for areas with Wi-Fi® congestion



Intel® Pro WiDi also supports transmission



Panasonic Wireless Manager







- Fast and stable wireless connection
- Connect 4 or 16 PCs in Multi-Live Mode

Download free from our global website at http://panasonic.net/prodisplays/





1. Launch App













Panasonic Wireless Apps







- Dedicated wireless apps for iOS and Android™
 - Fewer steps to connect
- · Wide media compatibility and functionality

Download free via App Store (iOS) or Google Play (Android™).

Supported formats PowerPoint® / Word / Excel / Keynote* / Pages* / Numbers* / Text* / Rich Text* / PDF / JPG** / PNG** / WEB* / Photo*

















Easy Wireless Stick ET-UW100*



- Self-contained Easy Wireless Stick plugs into PC's USB
- · Provides internet access while operating wirelessly

Multi-Live Mode

Apps for PC, iOS, Android™, and Easy Wireless Stick feature Multi-Live Mode. This function enables media display from up to 16 different devices in split-screen configuration (4 or 16 window). You can also transmit content from one PC to up to eight projectors or displays.



FLEXIBILITY

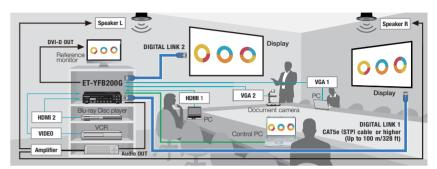
System Flexibility and Additional Features



Simplified DIGITAL LINK Connection

DIGITAL LINK transmits uncompressed Full HD video, audio, and control commands through a single CAT 5e or higher STP cable for up to 100 m (328 ft). Connect all your source devices to an optional DIGITAL LINK Switcher (ET-YFB200G)/Digital Interface Box (ET-YFB100G) and use just one cable to link your display. This simplifies installation and saves on cabling costs.





Note: Long Reach Mode on ET-YFB200G is not supported.

For more information, please visit our DIGITAL LINK website: panasonic.net/prodisplays/solutions/technology/digital_link/

Connect a Second Display

Use a VGA cable to mirror content* on a second display or projector—even the notes you might add to documents, images, or video during your presentation. This dual-display capability makes the BF1 series ideal for use in larger venues. Supported inputs include HDMI, DVI, PC, Memory Viewer, and Whiteboard.



Picture-in-Picture Capability

Picture-in-Picture functions offer the versatility to display images from two input sources on the same screen. Documents, videos, and stills can be displayed full-screen with a sub-window showing content from a different source.

Note: Writing and drawing on sub-screen in not available. Miracast™ and Memory Viewer do not support Picture-in-Picture capability. The following input combinations are not available:

- HDMI, DVI, DIGITAL LINK, Component, and PC
- Picture-in-Picture Mode Ideal for web conferencing, you can display meeting documents on the main screen and live video footage from a



Picture-in-Whiteboard Mode Display media in a window on the whiteboard interface and make notes on the blank space surrounding it.

Protective Glass and AG Screen Surface for Clear Visibility

Protective glass adds extra security against impact. This insurance is invaluable in high-traffic areas such as conference rooms, classrooms, and public spaces. An improved Anti-Glare (AG) screen treatment scatters reflected light from overhead illumination to reduce glare and improve all-round visibility.



Expandable Connectivity with SLOT2.0

SLOT2.0 allows you to add the connection terminals needed for specific applications. Optional function boards can be inserted to support a customized content distribution system. SLOT 2.0

Supports Crestron Connected™ Software

LAN terminal is compatible with Crestron Connected™ automation and control software. Monitor and control display devices in your network CRESTRON. remotely from a single PC via Ethernet.

Compliance with PJLink™

Compliance with PJLink™ Class 1 enables remote control and monitoring within a wider AV network of PJLink™-compatible components of any brand. Incorporating these displays into an existing system via the **PJLink** local network is seamless and cost effective.

Built-in Speakers

BF1 Series displays feature a pair of built-in 20 W [10 W + 10 W] speakers for clear and powerful audio playback.





